

DISCLAIMER ON LIMITATION OF LIABILITY

These internal working materials are exclusively intended for informative purposes.

In particular, the enclosed information should not be considered as a financial, commercial, investment, legal or any other type of proposal or offer. This information should also not be taken as a call-to-action or an urge to utilize the described services. Any decisions on the use of these materials should be made independently.

Minting of Coins

Through a so-called minting (technical process), via delivered hardware or hardware which is maintained and serviced for the user in the course of a so-called "In-house Minting", users have the opportunity to mint coins. No liability or guarantees can be assumed for the price development of these coins on crypto exchanges, as price developments of cryptocurrencies are dependent on multiple market influences.

Cryptocurrency trading is inevitably linked with certain risks, highly speculative, and may lead to partial or total losses in the prices of cryptocurrencies at your disposal.

We strongly recommend you to make informed decisions on trading, investing or exchanging cryptocurrencies, relying on professional consultations as needed. Make sure to verify the services offered by the companies indicated in these materials before using their products - installing, registering, purchasing, or using these products for trade and investment purposes.

Please note that the information contained in this presentation is subject to change, which means that important aspects of the project can be changed or abandoned at any time.

Time Halving & Sales Halving

With a so-called time halving & sales halving, the total number of minted coins can differ from masternode to masternode (hardware / processor for minting coins). Basically, the later a masternode is activated for the minting process, the lower the total number of minted coins. Therefore, before you consider a possible activation of a masternode, check whether the number of coins still to be minted by this is fair to your decision.

Forecasts

Made forecasts into the future are based on previous developments. These therefore do not represent any promises or guarantees. Changing market conditions or unforeseeable events which are outside of the company's own degree of effectiveness can influence future developments to a small or large extent.






ZENIQ TECHNOLOGIES FINTECH ENTERPRISES

The next generation of crypto and fiat payment Seamless FIAT & Crypto Ecosystem for Finance and Investments

"Enter the Multi Trillion Dollar Market"





MISSION

"Connecting Traditional Banking and Crypto on one platform where people can build an home based business and create a sustainable income by using the ZENIQ Platform"



Topics that affect EVERYONE - consciously or unconsciously!

Questions about the future – ZENIQ answers with solutions!

Overview

- > Simple, uncomplicated access to the crypto world for EVERYONE!
- > Maximum protection of digital assets
- > Legal protection of unauthorized third-party access (owner or holder?)
- > Fusion of the crypto world and the existing financial world
- > The link between crypto world and trade (online & offline)

Asset accumulation for everybody

- > ZENIQ Coins (EXCLUSIVE in-house minting for Safir)
- > Decentralized exchange (with minimal fees)
- > Trillion market tokenization
- > and much more





Example: How "In-house Minting" looks like?

FinTech: ZENIQ TECHNOLOGIES ENTERPRISES



ZENIQ Technologies Ltd.

Dubai International Finance Center DAMAC Park Towers/

Office: B114

Dubai, United Arab Emirates



OCS International Commodities & Investments FZE

One Central, The Offices 3, Office 361/362, Dubai World Trade Center, Dubai, UAE

What means FinTech? Combination of Financial Services and Technology

N26 CL∧RK **Draisin.**







*Examples of FinTech companies Note: The examples given have no contractual relationship whatsoever with ZENIQ



OCS International Commodities & Investments FZE

Investment Bank

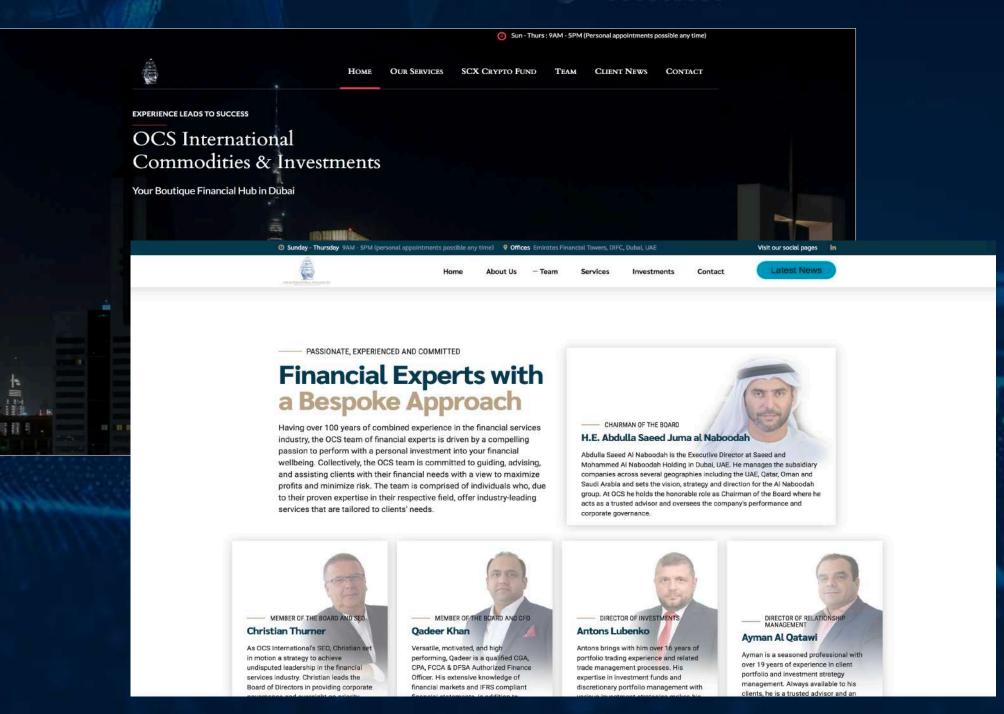
- Asset Management
- Commodity Trading
- Arranging and Advising
- Custody Service
- > Investment Management Service
- Bank Instruments
- Debit Cards Issuer
- + Private Crypto Fund

Correspondent Banks: Julius Baer, ING-DiBa, ...

OCS International's network spans around the globe and promotes strong relationships with financial institutions and clients in some of the world's most prestigious business hubs.

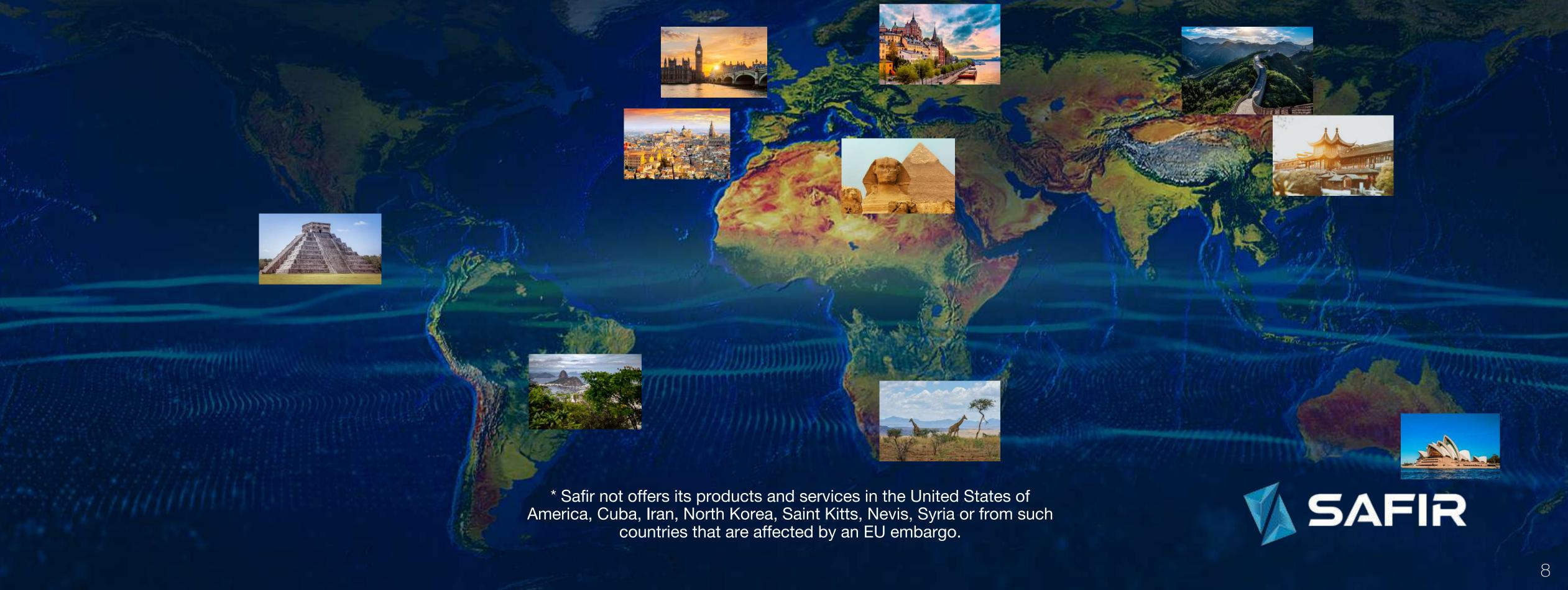






THE EARTH

Billions of people worldwide can be seen as a target group for ZENIQ's technological developments. Added value for everyone! The combination of traditional banking and crypto, as well as the innovative solutions in relation to tokenization and Co. opens up massive possibilities for everyone.



Blockchain will have a more significant impact on the world than the internet

"Blockchain will be bigger than the Internet"

Changpeng Zhao **CEO Binance**



50+ GLOBAL PLAYERS USING BLOCKCHAIN TECHNOLOGY













Logistic











Health











Insurance











Energy











Real **Estate**











Trade











Government











IOT











Travel











ZENIQ BLOCKCHAIN

Decentralized Exchange on ZENIQ Blockchain



Difference between centralized and decentralized



KEY FACTS ZENIQ EXCHANGE

- > Up to 50,000 TPS (transactions per second)
- Blockchain operates across the board, such as Ethereum Blockchain, Tron Blockchain, Binance Chain, etc.
- First REAL decentralized exchange of its kind, no more "wrapping" required

What means "across the board"?

ZENIQ has its own Blockchain and it works across the board at ETH Blockchain, Binance Chain, Tron, Matic Blockchain and many more that are popular.







ZENIQ Blockchain: All blockchains and thus coins and Tokens on one platform united. These can be traded decentrally, very easily and quickly.

*Examples of Blockchains operates across the board



YOUR access to FINANCIAL SOVEREIGNTY

KEY FACTS

- Hardware-Wallet
- > 7-inch HD touch screen
- > 2 GHz with 6 core processors
- > 250+ GB memory
- > Portal for digital investments
- > Direct access to the decentralized ZENIQ Exchange
- > No KYC required (holder & owner)

IN ADDITION

- ➤ Each ZENIQ HUB is a ZENIQ masternode
- ➤ Minting function: daily minting of ZENIQ Coins
- > Additional masternodes possible
- > ZENIQ coin can be used as platform for tokens





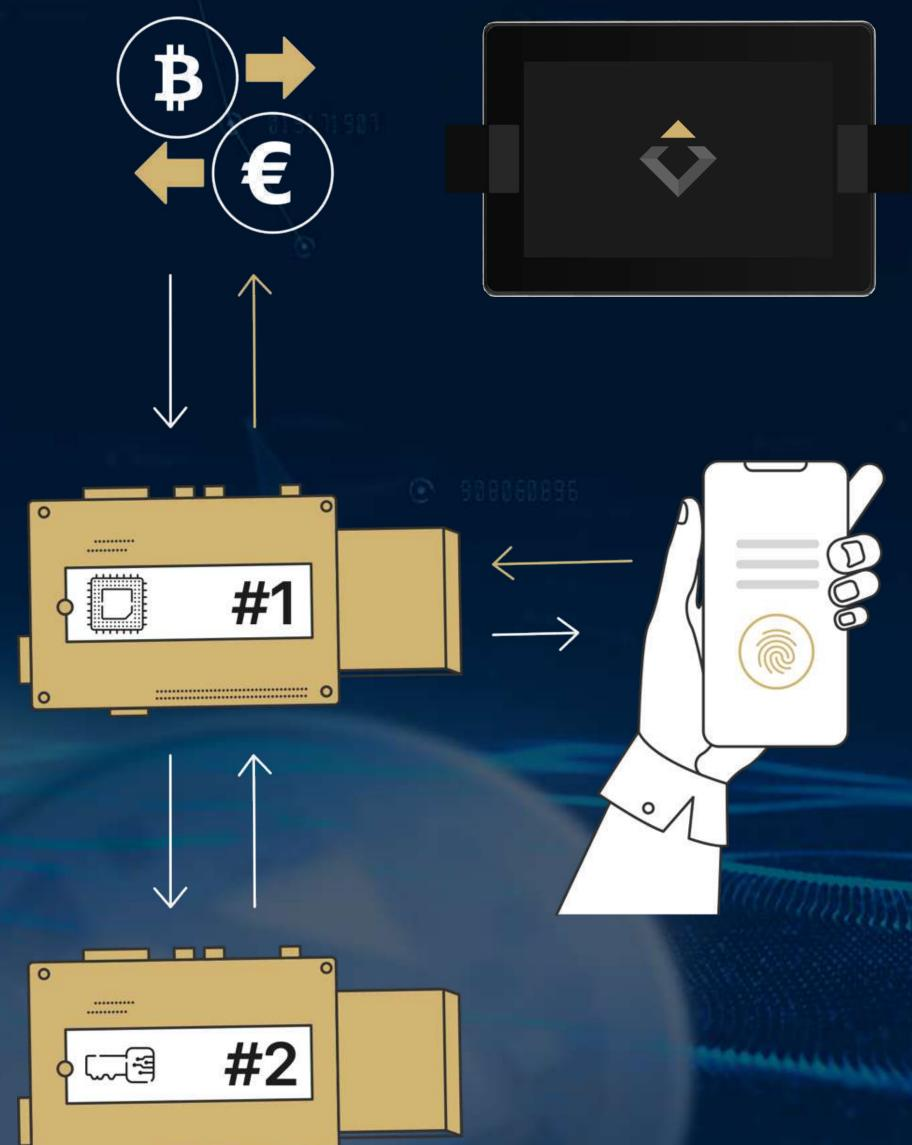
The ZENIQ HUB as "access key"

Maximum SAFETY for your DIGITAL ASSETS

UNIQUE insurmountable safety-features

- Decentralized network
- Regulation-free (hardware)
 - no BaFin, Finma or SEC license required
- > Own hardware nodes protect the network like Bitcoin
- > No specific target for cybercrime
- ➤ No third-party authentication
- > ZENIQ HUB generates a private key
 - only visible to the owner
- > Buy/sell directly from the ZENIQ HUB

The Key Guard is a technical high-security safe that stores the most valuable possession, the private key, and never communicates externally. The ZENIQ Hub thus creates an unprecedented security standard for crypto assets with its additionally built-in security component.





ZENIQ App

- Decentralized Wallet
- > Real-time fiat and crypto transactions
- Crypto and fiat payments for online and shop payments (at the "POS")
- Private and secure
- > Own wallet on the smartphone
- > Smartphone paired with the ZENIQ HUB

Simple operation – suitable for the masses – intuitive to use







ZENIQ EXCHANGE

- Best exchange rates
- > IBAN-compatible verification
- > Very low fees much cheaper than common exchanges
- > Additional fee advantages by using ZENIQ Coin (own coin)
- ➤ Eurocoin (own decentralized stablecoin) with real-time transactions (instant transactions) 0.01 EUR as a fixed transaction fee
- > All popular standard crypto trading currency pairs
- Asset exchanges of all kinds, from coins and tokens to countless other digital assets



Objective:

To be positioned among the top 10 exchanges in the world from the 3rd year on



Decentralized Crypto Exchanges / ZENIQ, A SYSTEM COIN



UNISWAP UNI PREIS USD 41.92 VERANDERUNG IN 24 STUNDEN + 7.03 %

BÖRSENWERT USD 21,817,400,000 UMSATZ IN 24 STUNDEN USD 1,673,090,000



PANCAKESWAP CAKE PREIS USD 40.01

VERANDERUNG IN 24 STUNDEN + 12.41 %

CAKE

BÖRSENWERT USD 6,402,700,000

UMSATZ IN 24 STUNDEN USD 1,066,,000



ETH Blockchain:

ETH

10 Aug. 2015: 0.68 US\$
12 May 2021: 4,350 US\$

57 month

Coin Price end of 2022: ?

Binance Blockchain:

BNB

21 Sept. 2017: 0.096 US\$

12 May 2021: 660 US\$

31 month

Coin Price end of 2022: ?

ZENIQ Blockchain:

ZENIQ (ZENIQ)

02 April 2021: 0.035 US\$

?

Coin Price end of 2022: ?

Additional Values of ZENIQ Blockchain:

- > Own Blockchain
- Compatible to ALL coins and token (NO wrapping needed anymore)
- Low fee's/ not ETH based
- > Fast transactions
- Adapted for tokenization projects



Digital Banking and ZENIQ TECHNOLOGIES ENTERPRISES

- Optional integration of FIAT currencies via IBAN-accounts / SEPA-transactions - KYC needed (for activation of virtual IBAN)
- Buy and sell with only one click
- No more crypto addresses necessary
- > APP connection with the ZENIQ HUB
- Eurocoin (stablecoin)











Crypto payments for online stores

API software solutions for crypto payment services

API software solution for crypto
ATMs /Bitpay)

Payment service provider API (like PayPal/Bitpay)



ZENIQ COIN

Asset accumulation through real projects and use-cases

> Limited amount of coins

> The coins have huge potential for increase through

limited amount of HUB 01 with full minting power

- annual halving
- weekly "profit distribution" from the ZENIQ Exchange for sustainable income
- Tokenization of ZENIQ projects & others

Hybrid Blockchain:

- > Additional masternodes possible
- > ZENIQ coin can be used as platform for tokens

Listed on: Nex





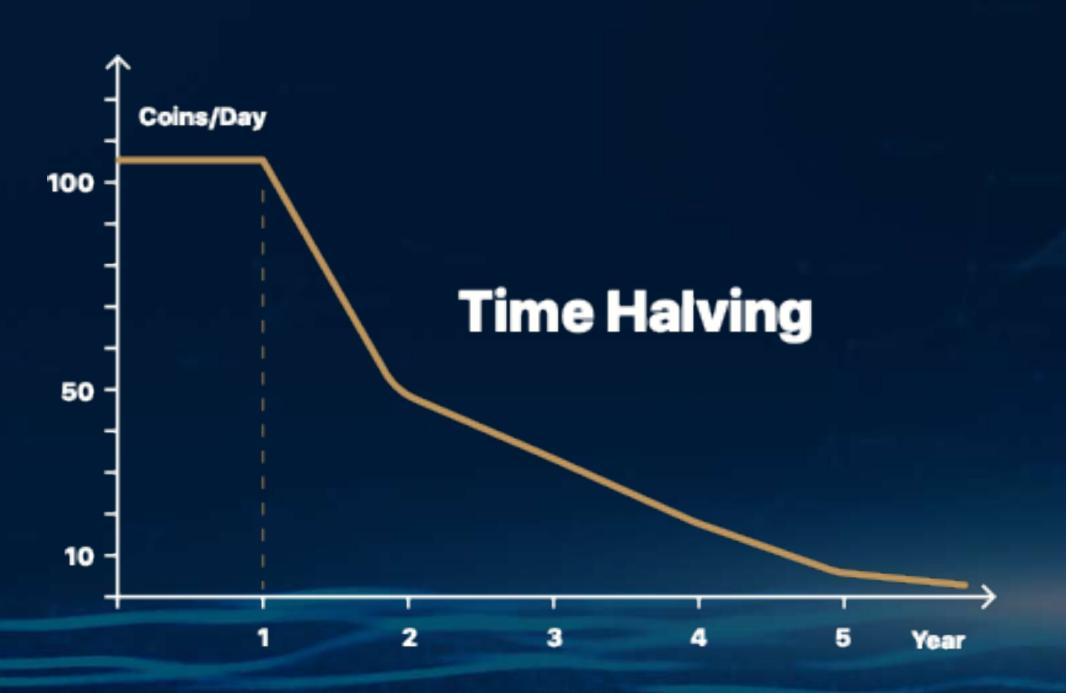
AND there are many more to come!

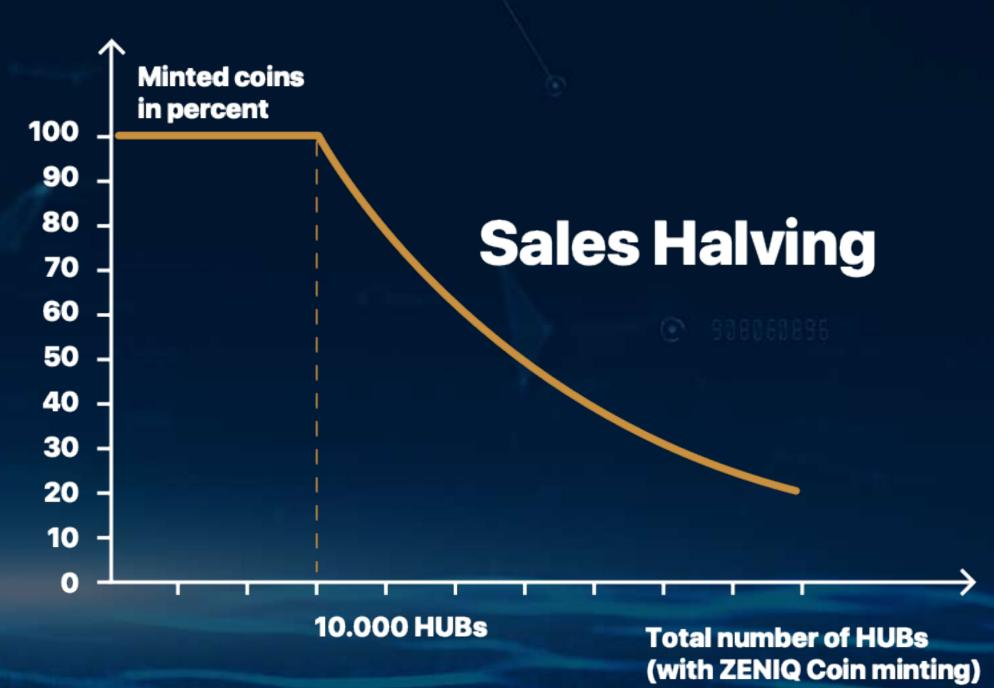


ZENIQ



HALVING Overview





Depending on Blockchain period

Every year (from the 10th of february to the next 10th of february) 50% less minted coins/day

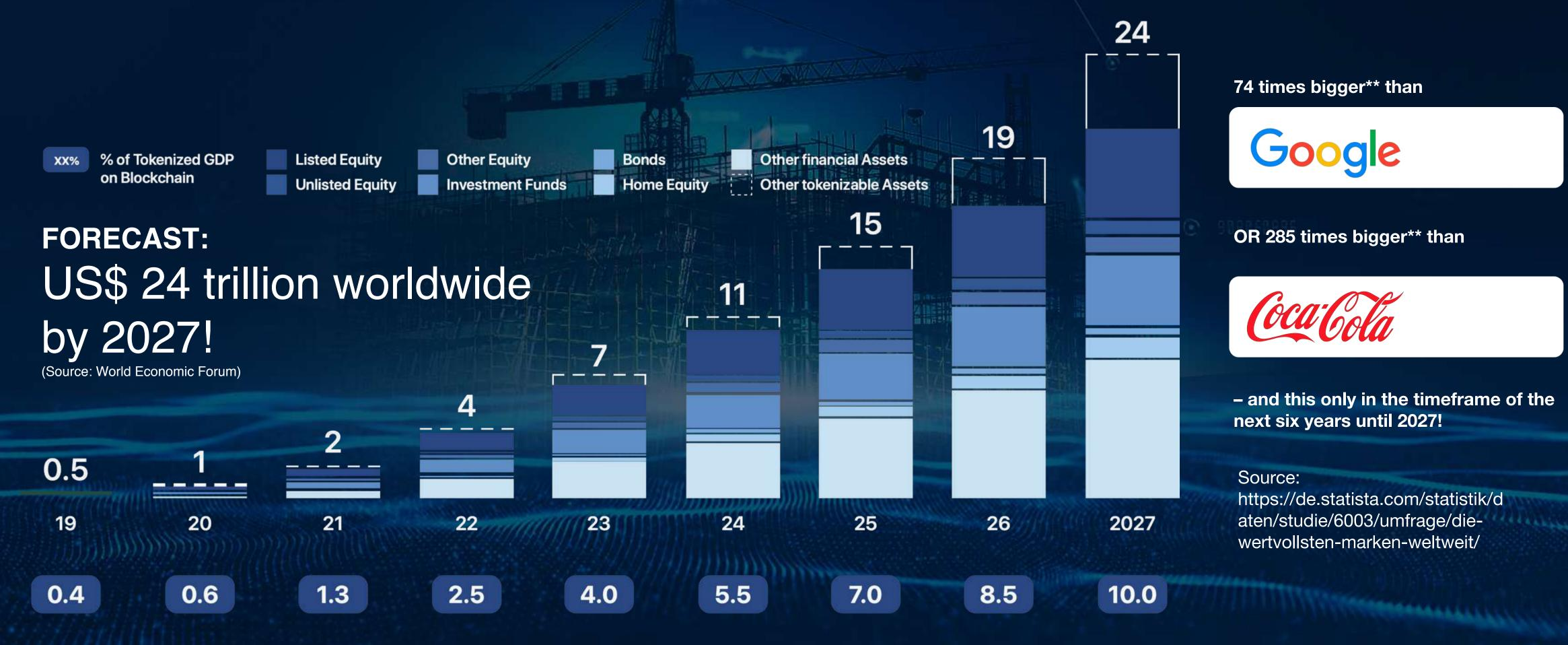
Depending on the HUB sale

Every 1,000 HUBs > 4% less coins/day



Multi Trillion Market

Largest market after derivatives with a market volume of USD 800 trillion





Asset accumulation through real projects and use-cases

^{*}Every ZENIQ tokenization project influences the value development of the ZENIQ coin. **Calculation based on Brand equity in 2020

Multi Trillion Market: Tokenization!

Reasons for Tokenizations

- Project finance
- > Huge savings potential for companies (multi-billion p.a. globally)
- > 100% transparency and time savings through blockchain technology

What can be tokenized?

- > Real estate
- > Solar plants, wind power etc.
- > Art, paintings, antiques
- > Patents, licenses, contracts for work
- Assets of raw materials and finances

TOKENIZATION Market volume

FORECAST: US\$ 24 Trillion till 2027 worldwide!

(Source: World Economic Forum)



DELIVERED

DELIVERED

Project Start 2018

MILESTONES Overview

More to come



2022 ZENIQ University **Bachelor MBA**

Q1-Q2 2022 Activation of the beta version. Decentralized ZENIQ Exchange (function extension step by step))



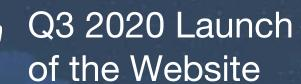
ZENIQ Debit Card Q4 2021



Start first tokenization project Q3-Q4 2021



Q2 2021 Connection of the ZENIQ App to the ZENIQ HUB





Q1-Q2 2020 Development of the App and the ZENIQ Coin

DELIVERED

Q3 2020 Launch of the App and of the ZENIQ Coin



ZENIQ HUB delivery start in March 2021

DELIVERED

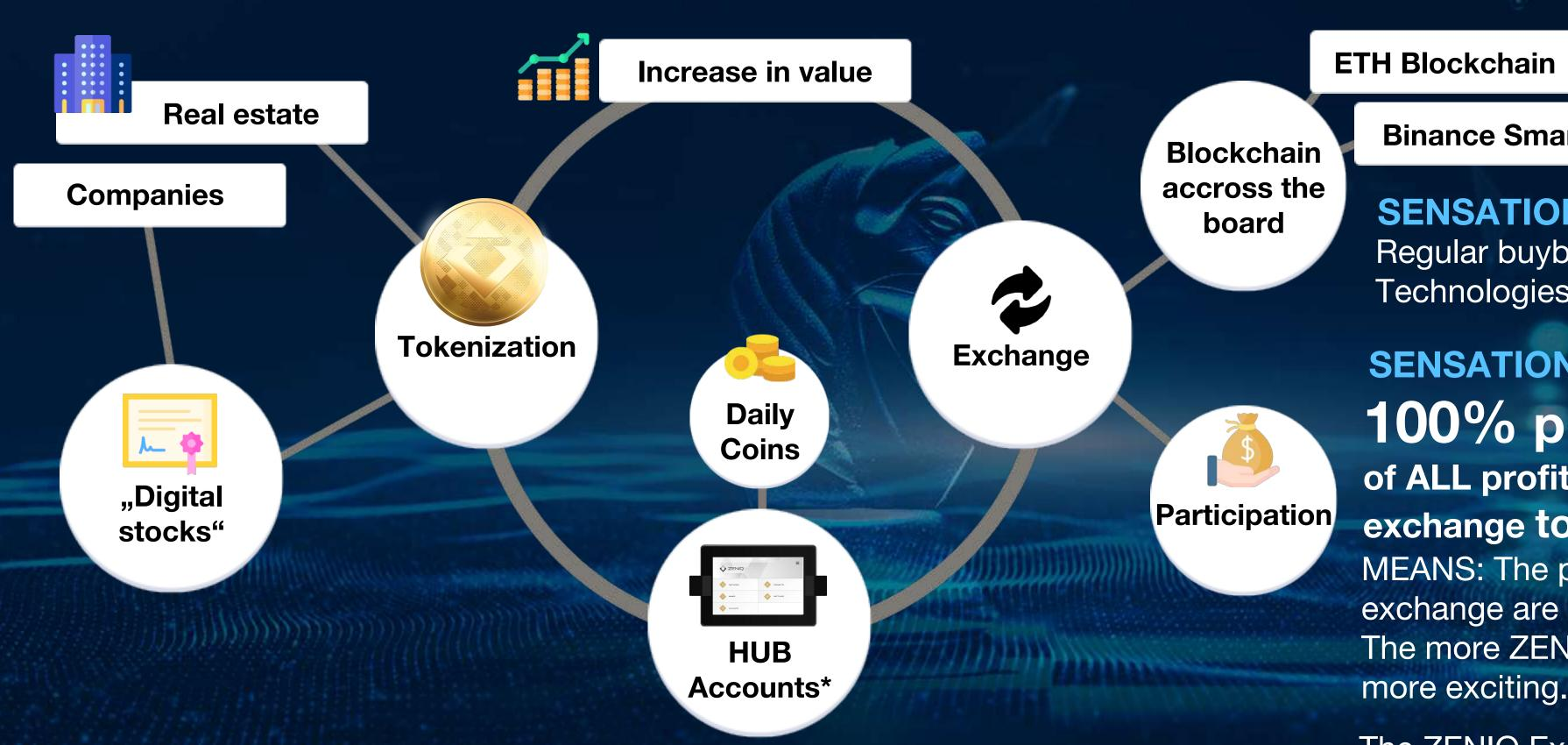


Listing of the ZENIQ Coins
Q1 2021 (ZENIQ goes public)



A MASTERPIECE of LONG-TERM STRATEGY!





Binance Smart Chain

SENSATIONAL!

Regular buyback of ZENIQ Coins by ZENIQ Technologies (similar to Binance / BNB)

SENSATIONAL!

100% profit distribution of ALL profits generated by the decentralized exchange to the ZENIQ Coin holder

MEANS: The profits from the decentralized exchange are divided among the coin holders. The more ZENIQ Coins someone holds - the more exciting.

The ZENIQ Exchange is therefore a DAO ** with 100% community participation! Completely decentralized, fair, unique!

SAFIR

^{*} Interface between value enhancement, tokenization and exchange

^{**} DAO = decentralized autonomous organization

A COIN DRIVEN BY REALITY!

Coin Supply and Demand on the Exchanges









Fees and Tokens of Tokenization Projects











ASSET ACCUMULATION through REAL PROJECTS & USE-CASES

The ZENIQ Coin





Feb 2021-Feb 2022



Feb 2022-Feb 2023



Feb 2023-Feb 2024

18,655*

Produced ZENIQ Coins per year without sales Halving

18,655*

Minting cumulative

0.035* EUR

ZENIQ Coin start forecast

0.50** EUR

ZENIQ Coin adjusted forecast

9,328* EUR

ZENIQ Coin after one year without Sales Halving (if the Coin stays with € 0.5)

9,328** EUR
Total value of the Coins

9,328*

Produced ZENIQ Coins per year without sales Halving

27,983*

Minting cumulative

0.107* EUR

ZENIQ Coin start forecast

1.00** EUR

ZENIQ Coin adjusted forecast

4,664* EUR

ZENIQ Coin after one year without Sales Halving (if the Coin stays with € 0.5

27,983** EUR
Total value of the Coins

4,664*

Produced ZENIQ Coins per year without sales Halving

32,647*

Minting cumulative

0.325* EUR

ZENIQ Coin start forecast

2.00** EUR

ZENIQ Coin adjusted forecast

2,332* EUR

ZENIQ Coin after one year without Sales Halving (if the Coin stays with € 0.5)

65,294** EUR
Total value of the Coins





*Time Halving

*, ** Estimated prognoses values without guarantee. The data do not claim accuracy and realization. Forecast without Sales Halving

Asset accumulation through real projects and use-cases The ZENIQ Coin



SAFIR



Feb 2024-Feb 2025



Feb 2025-Feb 2026



Feb 2026-Feb 2027

2,332*

Produced ZENIQ Coins per year without sales Halving

34,979*

Minting cumulative

0.62* EURZENIQ Coin start forecast

2.00** EUR

ZENIQ Coin adjusted forecast

1,166* EUR

ZENIQ Coin after one year without Sales Halving (if the Coin stays with € 0.5)

69,958** EUR
Total value of the Coins

1,166*

Produced ZENIQ Coins per year without sales Halving

36,145*Minting cumulative

1.02* EUR

ZENIQ Coin start forecast

2.00** EUR

ZENIQ Coin adjusted forecast

583* EUR

ZENIQ Coin after one year without Sales Halving (if the Coin stays with € 0.5)

72,290 EUR**Total value of the Coins

583*

Produced ZENIQ Coins per year without sales Halving

36,728*

Minting cumulative

1.24* EUR

ZENIQ Coin start forecast

2.00** EUR
ZENIQ Coin adjusted

forecast

291.50* EUR

ZENIQ Coin after one year without Sales Halving (if the Coin stays with € 0.5)

73,456** EUR
Total value of the Coins

Forecast: Comparison with one of the TOP Coins:

Price start 2017: \$ 0.096109 / All-time high for the 2nd year: \$ 39.57 = 41,172%

ZENIQ Coin:

Course starts with € 0.02

Shortage due to annual HALVING

(Time HALVING & Sales HALVING)



^{*, **} Estimated prognoses values without guarantee. The data do not claim accuracy and realization. Forecast without Sales Halving

Sales HALVING

with 1,000 HUBs per week*





YOUR ACCESS to financial sovereignty and active asset accumulation

All available services and products can be viewed in your free-of-charge Safir online back office: www.safir.com

ZENIQ HUB = physical device as an access key to all ZENIQ options including minting services

ZENIQ Housing HUB = in-house minting without delivery of a physical device







1/32 HOUSING 1/16 HOUSING 1/8 HOUSING HUB 01 HUB 01 € 150 € 250



ZENIQ HUB 01 € 1,998 *



HOUSING HUB 01 € 1,498



2x HOUSING HUB 01 € 2,950



4x HOUSING HUB 01 € 5,800



8x HOUSING HUB 01 € 11,300



16x HOUSING HUB 01 € 22,000



32x HOUSING HUB 01 € 43,500



64x HOUSING HUB 01 € 86,000



128x HOUSING HUB 01 € 168,000



256x HOUSING HUB 01 € 330,000

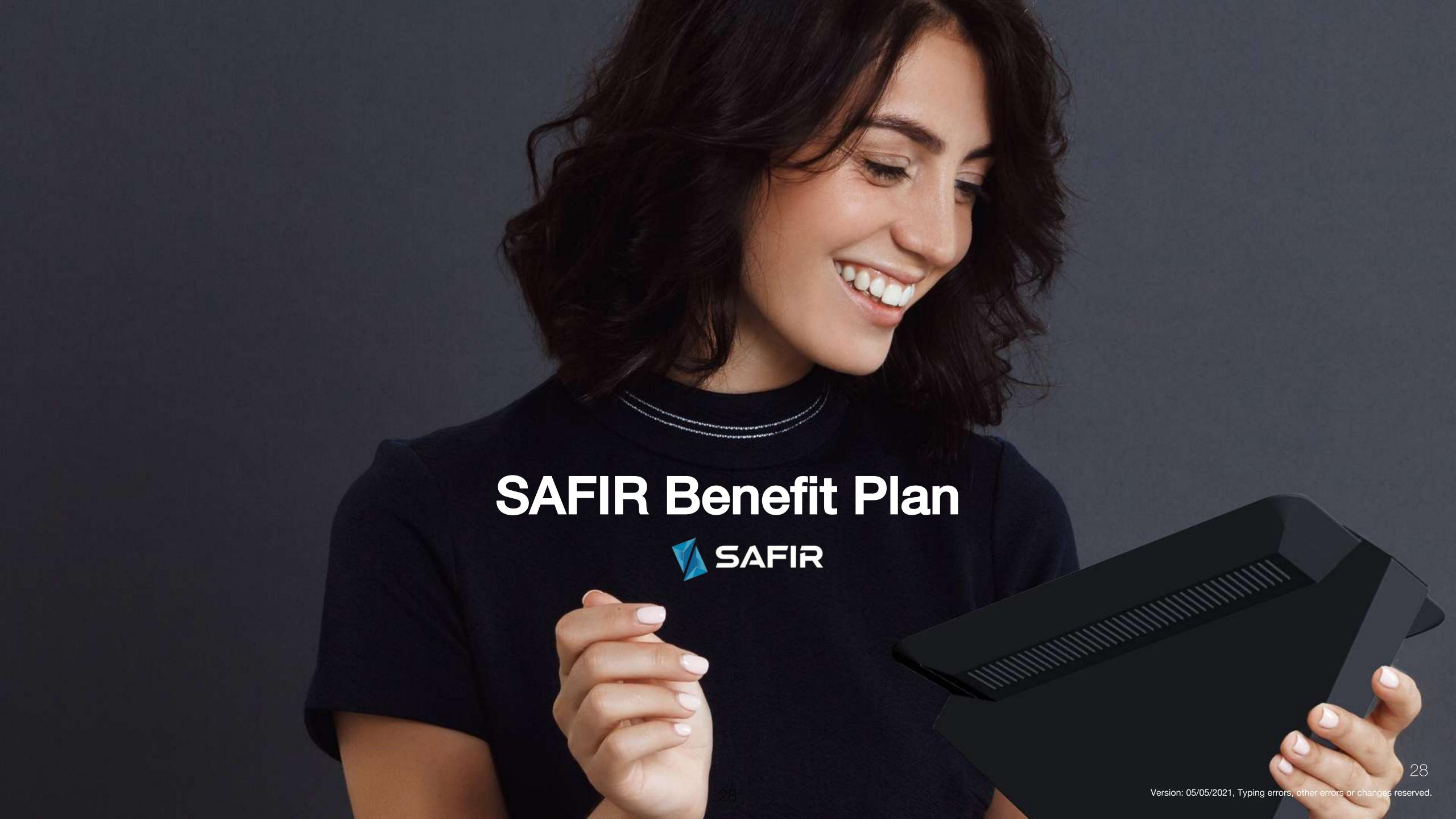


1/2 HOUSING HUB 01 € 800



1/4 HOUSING HUB 01 € 450





YOUR SUPPORT COMPANY / SAFIR GLOBAL DMCC

SAFIR has the exclusive distribution right for the distribution of products and software developments from ZENIQ for the area of recommendation marketing.



SAFIR GLOBAL HQ:

Safir Global Headquarter · Jumeirah Lakes Towers Fortune Tower · Office 2703 · Dubai

*Planned Offices

Network building – Earning through activity

THREE (3) kinds of "benefits" for your success!

- 1. Uni-level (up to 15 levels)
- 2. Career Bonus
- 3. Bonus Pool



Use your opprtunities!



Network building – Earning through activity

1. Uni-level / up to 15 levels

*Dynamic compression

New accounts or accounts that are not activated are not considered the first level and are automatically skipped during remuneration.

As a result, there is no level disadvantage.

All accounts are entitled to compensation from direct recommended buyers = first (1) level.

Note: In case of multiple registrations, the last registered ID numbers / accounts will be deleted. Benefits obtained through multiple registrations will be forfeited.



Uni-level unlimited, 1,000 first lines or more possible



1 Level Minimum direct: 0 Minimum Sales: 0 New

2 Levels Minimum direct: 0 Minimum Sales: 100€* **New Plus**



Double

Sapphire

7 Levels

Minimum

direct 12

300.000 €**

x20

Minimum sales

2 Levels- Premium Minimum direct: 2 Minimum Sales: 1.500 €** Starter Bonus 15 €



3 Levels Minimum direct: 4 Minimum Sales: 5.000 €** **Starter Plus** Bonus 75 €

*Career Level "New Plus": Own sales or sales from directly recommended buyers

Network building – Earning through activity

2. Career levels (Bonus payments)

Bonus payments are accumulated. So no monthly written confirmation of sales needed. Referred to SAFIR Benefit Plan.



Ruby

4 Levels Minimum direct 7

Minimum sales 10.000 €**



300 €



Double Ruby

5 Levels Minimum direct 12

Minimum sales 20.000 €**



600 €



Sapphire

6 Levels Minimum direct 12

Minimum sales 100.000 €**



3.000 €

9.000 €



Black Sapphire

8 Levels Minimum direct 12

Minimum sales 500.000 €**

***** x40

15.000 €



Diamond

9 Levels Minimum direct 13

Minimum sales 1.000.000 €**

**** x80**

40.000 €



SharePoints for Bonus Pool



Double Diamond

10 Levels Minimum direct 14

Minimum sales 2.000.000 €**



★ x110

80.000 €



Triple Diamond

11 Levels Minimum direct 15

Minimum sales 3.000.000 €**



150.000 € 300.000 €



White Diamond

12 Levels Minimum direct 16

Minimum sales Minimum sales 5.000.000 €** 10.000.000 €**



500.000 €

x300

Double White

Diamond

13 Levels

Minimum

direct 17



Gold Diamond


14 Levels Minimum direct 18

Minimum sales 20.000.000 €**



x400

1 Mio. €



Double Gold Diamond

15 Levels Minimum direct 19

Minimum sales 50.000.000 €**



2.5 Mio. €

** 40% clause, that means: Every "leg" will be limited to not exceed 40% of the total sales in the circulation. This is shown as "Performance" in your Safir online back office.



Network building – Earning through activity

3. Bonus Pool / Performance Bonus

Value is divided between the SharePoints achieved in the respective production month (monthly payment).



Note: Minimum sales (40% clause, that means: Every "leg" will be limited to not exceed 40% of the total sales, within the own network, in the calculation. This is shown as "Performance" in your SAFIR online back office.) of the respective level for receipt in the pool must be confirmed every 6 months. If the minimum sales is not achieved, the user falls into the lower level or the level that corresponds to the sales of the last 6 months, and his SharePoints for the pool are adjusted to the Career-level reached.

*World bonus payment by performance bonus (sales of physical HUBs or HOUSING HUBs / In-house Minting).

**Number of SharePoints per career level



